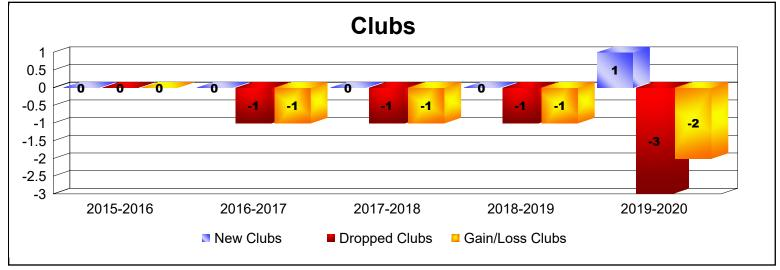
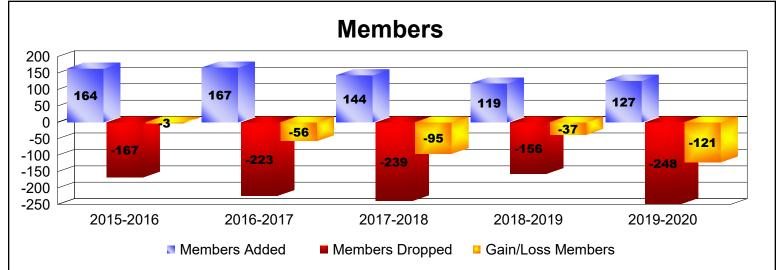
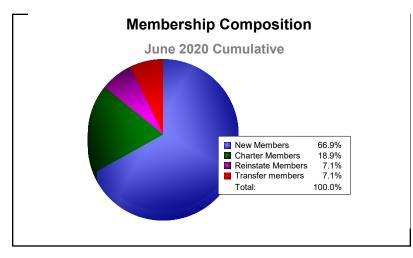
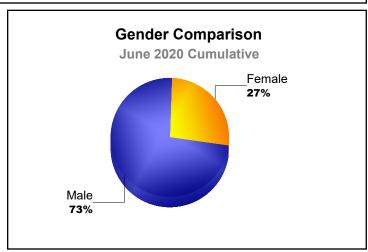
District 13 OH5 As of June 2020 Cumulative

Year	New Clubs	Dropped Clubs	Gain/ Loss Clubs	New Members	Charter Members	Reinstate Members	Transfer Members	Total Member Added	Total Members Dropped	Gain/ Loss Members
2015-2016	0	0	0	151	1	3	9	164	-167	-3
2016-2017	0	-1	-1	149	1	10	7	167	-223	-56
2017-2018	0	-1	-1	122	1	6	15	144	-239	-95
2018-2019	0	-1	-1	108	0	4	7	119	-156	-37
2019-2020	1	-3	-2	85	24	9	9	127	-248	-121
Average	0	-1	-1	123	5	6	9	144	-207	-62









MBR0065 Page 1 of 1 7/7/2020 3:46:30AM